Voice Telephone Services: Status as of December 31, 2016

Industry Analysis and Technology Division Wireline Competition Bureau February 2018



This report is available for reference in the FCC's Reference Information Center, Courtyard Level, 445 12th Street, SW, Washington, DC. Copies may be purchased by contacting Best Copy and Printing, Inc., 445 12th Street, SW, Room CY-B402, Washington, DC 20554, telephone (800) 378-3160, or via their website at www.bcpiweb.com. The report can also be downloaded from the Voice Telephone Services Reports webpage at https://www.fcc.gov/general/iatd-data-statistical-reports.

Table of Contents

Introduction	Introduction1						
Comparison to	o Local Telephone Competition Report	1					
Retail Voice T	elephone Service Connections	2					
Figure 1	Retail Voice Telephone Service Connections, 2013-2016	2					
Figure 2	Wireline Retail Voice Telephone Service Connections by Technology,						
	Regulatory Status, and Customer Type as of December 31, 2016	3					
Retail Service	Relationships	4					
Figure 3	Interconnected VoIP Subscribership by Reported Service Features,						
	Regulatory Status, and Customer Type as of December 31, 2016	5					
Figure 4	Retail Relationships of Wireline Voice Telephone Service with						
	Internet Access Service by Regulatory Status as of December 31, 2016	6					
Detailed Voice	e Telephone Services Data	7					
Table 1	Voice Subscriptions – Total for US	8					
Table 2	Number of Providers Reporting Voice Subscriptions – Total for US						
Technical Not	es	12					
Glossary		13					

SUPPLEMENTAL MATERIALS AVAILABLE ON FCC WEBSITE

- Table 1 and Table 2 in Excel format (national-level data back to December 2015)
- State-level Subscriptions table in Excel format (data back to December 2015)
- State-level Number of Providers table in Excel format (data back to December 2015)
- County-level Subscriptions information in Excel format (data back to June 2014)
- CSV-format file of consistent data series published for 2008-2016
- Crosswalk to the report Local Telephone Competition: Status as of December 31, 2013 in PDF format

Voice Telephone Services: Status as of December 31, 2016

Introduction

The Commission has used FCC Form 477 to collect subscribership information from providers of voice telephone services – the incumbent local exchange carriers (ILECs), competitive local exchange carriers (CLECs), and mobile voice providers – since December 1999. The Commission has required interconnected Voice over Internet Protocol ("interconnected VoIP") service providers to report subscribership information since December 2008 because the use of VoIP technology is growing rapidly and it increasingly is used to provide voice telephone service. Also, starting with the data reported for 2014, Form 477 has been modified to distinguish "over-the-top" (colloquially, "bring your own broadband") interconnected VoIP subscriptions from other interconnected VoIP subscriptions.²

This report summarizes the information collected about telephone services as of December 31, 2016. It demonstrates continued growth in subscribership to interconnected VoIP and mobile voice services and continued decline in subscribership to traditional wired telephone services.³

Comparison to Local Telephone Competition Report

This report previously was titled Local Telephone Competition. Reports under the earlier title summarized Form 477 data through December 31, 2013. Reports under the current title provide much of the summarized data as supplemental spreadsheet files, available at https://www.fcc.gov/voice-telephoneservices-report. A crosswalk between data elements in this report and data elements in the Local Telephone Competition report is available at that page.

An interconnected Voice over Internet Protocol (VoIP) service is a service that:

- (1) Enables real-time, two-way voice communications;
- (2) Requires a broadband connection from the user's location;
- (3) Requires Internet protocol-compatible customer premises equipment (CPE); and
- (4) Permits users generally to receive calls that originate on the public switched telephone network and to terminate calls to the public switched telephone network.

We note that the current interpretation of element (4) of the definition excludes the VoIP services that Skype offers in the United States, and subscribers to those services are not reported on Form 477.

¹ The FCC's rules (at 47 C.F.R. § 9.3) state:

² The Technical Notes and the Glossary that appear at the end of this report provide more-detailed information about the current Form 477 and the meaning of terms used in this report. To be consistent with modifications to Form 477 that were adopted in 2013 (to be effective for reporting June 2014 and later data), and to avoid confusion, this report no longer uses the terms "standalone VoIP" and, by contrast, "broadband bundle." Standalone VoIP in the earlier, Local Telephone Competition, reports has a different meaning from "over-the-top" VoIP in this report. In particular, subscriptions reported as standalone VoIP for December 2013 and earlier dates included over-the-top subscriptions as defined in this report and also video-plus-VoIP service subscriptions sold by cable TV system operators and other entities that own last-mile facilities to end-user premises. We note that, accordingly, 13% of total interconnected VoIP subscriptions were categorized as standalone VoIP in December 2013 and, by contrast, 10% of total interconnected VoIP subscriptions were categorized as over-the-top VoIP in December 2014.

³ The presentation of mobile wireless telephone subscriber counts in this report does not constitute, or imply, Commission analysis of the extent to which wireline and mobile wireless telephone services are demand substitutes or complements in general or in any particular situation.

Retail Voice Telephone Service Connections

Retail voice telephone service customers are served by two wireline technologies - "end-user" switched access lines and interconnected VoIP "subscriptions" – and by mobile wireless subscriptions.

- In December 2016, there were 58 million end-user switched access lines in service, 63 million interconnected VoIP subscriptions, and 341 million mobile subscriptions in the United States, or 463 million retail voice telephone service connections in total. See Figure 1.
- Over the three-year period presented in Figure 1, interconnected VoIP subscriptions increased at a compound annual growth rate of 10%, mobile voice subscriptions increased at a compound annual growth rate of 3%, and retail switched access lines declined at 12% per year.⁴

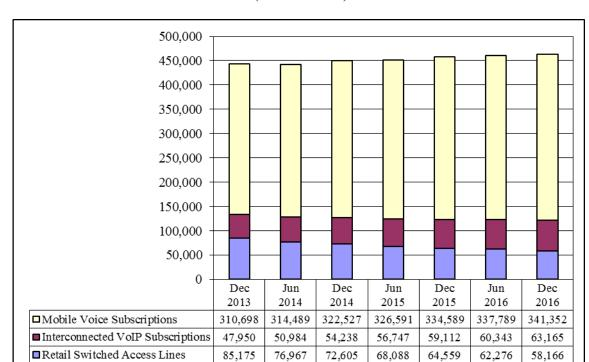


Figure 1 Retail Voice Telephone Service Connections, 2013-2016 (in Thousands)

Some previously published data have been revised.

Of the 121 million wireline retail voice telephone service connections (including both switched access lines and interconnected VoIP subscriptions) in December 2016, 64 million (or 53%) were residential connections and 57 million (or 47%) were business connections.⁵ See Figure 2.

⁴ The compound annual growth rate (CAGR) is a smoothed rate of growth calculated in three steps. First, divide the ending value by the beginning value. Second, raise the result of that division to a power equal to one divided by the number of years in the period (in this case, 3 years, so the power is 1/3). Third, subtract the number one from the result of the second step.

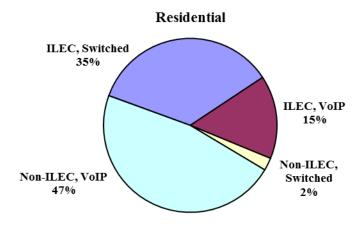
⁵ FCC Form 477 does not distinguish between residential and business subscribers to mobile *voice* service. The information that Form 477 collects about mobile broadband service is summarized elsewhere; see Internet Access Services: Status as of June 30, 2016, available at https://www.fcc.gov/reports-research/reports/internet-accessservices-reports/internet-access-services-reports.

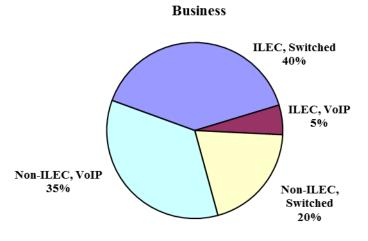
Figure 2 Wireline Retail Voice Telephone Service Connections by Technology, Regulatory Status, and Customer Type as of December 31, 2016 (in Thousands)

Total	Switched Access Lines	Interconnected VoIP	Total
ILEC	45,270	13,084	58,355
Non-ILEC	12,896	50,080	62,976
Total	58,166	63,165	121,331
Residential			
ILEC	22,650	9,988	32,638
Non-ILEC	1,520	30,292	31,812
Residential Total	24,170	40,280	64,450
Business			
ILEC	22,620	3,096	25,716
Non-ILEC	11,375	19,788	31,164
Business Total	33,996	22,885	56,880

Figures may not sum to totals due to rounding.

ILEC - Incumbent local exchange carrier. A voice service affiliate of an ILEC that is operating outside of the ILEC's traditional service area ("study area) is a Non ILEC.





Cross-classified by technology and the retailer's regulatory status in Figure 2, the 64 million wireline residential connections in December 2016 were: 35% ILEC switched access lines, 47% non-ILEC interconnected VoIP subscriptions, 15% ILEC interconnected VoIP subscriptions, and 2% non-ILEC switched access lines. Similarly, the 57 million wireline business connections were: 40% ILEC switched access lines, 35% non-ILEC interconnected VoIP subscriptions, 5% ILEC interconnected VoIP subscriptions, and 20% non-ILEC switched access lines.

Retail Service Relationships

The revised Form 477 program collects two types of information about retail service relationships.

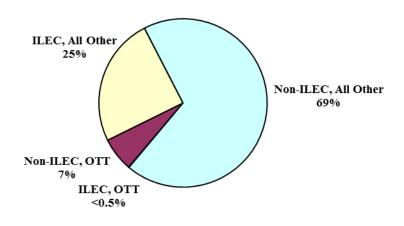
- Interconnected VoIP service retailers distinguish over-the-top ("OTT") interconnected VoIP subscriptions—which, in the revised Form 477 program, means that the VoIP service end user has purchased (or has use of) a broadband connection from an entity that is not affiliated with the VoIP service retailer—by contrast to all other interconnected VoIP subscriptions. See Figure 3.
- Retailers of switched access lines and retailers of interconnected VoIP service distinguish between sales to end users who do not also purchase Internet access from them (including affiliates) and sales to end users who do purchase both these services. See Figure 4.

Figure 3 Interconnected VoIP Subscribership by Reported Service Features, Regulatory Status, and Customer Type as of December 31, 2016 (in Thousands)

Total	al Over-the-Top All Ot		Total
	(OTT)	VoIP	
ILEC	41	13,043	13,084
Non-ILEC	7,375	42,703	50,080
Total	7,416	55,746	63,165
Residential			
ILEC	38	9,950	9,988
Non-ILEC	2,619	27,673	30,292
Residential Total	2,658	37,622	40,280
Business			
ILEC	3	3,093	3,096
Non-ILEC	4,755	15,031	19,788
Business Total	4,758	18,124	22,885

Figures may not sum to totals due to rounding.

Residential



Business

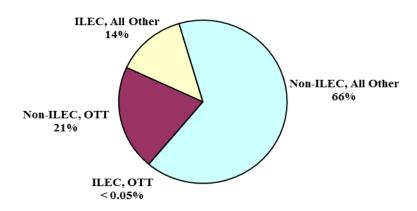
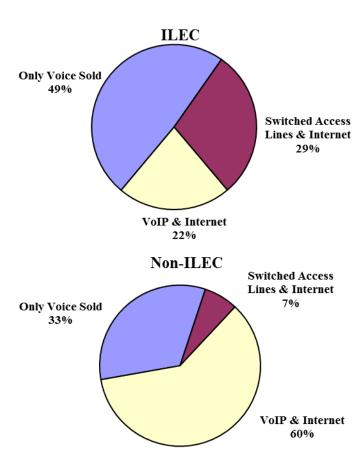


Figure 4 Retail Relationships of Wireline Voice Telephone Service with Internet Access Service by Regulatory Status as of December 31, 2016 (in Thousands)

Total Sold to End Users	ILEC	Non-ILEC	Total
Switched Access Lines	45,270	12,896	58,166
Over-the-Top VoIP	41	7,375	7,416
All Other VoIP	13,043	42,703	55,746
Total	58,355	62,976	121,331
Internet Also Sold			
Switched Access Lines	16,971	4,334	21,305
Over-the-Top VoIP	0	0	0
All Other VoIP	13,007	37,937	50,944
Both Sold Total	29,978	42,271	72,249
Internet Not Also Sold			
Switched Access Lines	28,299	8,562	36,861
Over-the-Top VoIP	41	7,375	7,416
All Other VoIP	36	4,766	4,802
Only Voice Total	28,377	20,705	49,082

Figures may not sum totals due to rounding.



Detailed Voice Telephone Services Data

The remainder of this document consists of national information, technical notes, and a glossary of terms.

- Table 1 summarizes national-level voice telephone service subscription data for December and June 2016, and also for December 2015, for individual data elements collected by FCC Form 477.
- Table 2 shows the number of entities that reported the national-level subscription data for December and June 2016, and also for December 2015.

Table 1 and Table 2 are available in Excel format at https://www.fcc.gov/voice-telephone-services-report. Also available at that page are:

- State-level Subscriptions table in Excel format (data back to December 2015)
- State-level Number of Providers table in Excel format (data back to December 2015)
- County-level Subscriptions information in Excel format (data back to June 2014)
- CSV-format file of the consistent data series that are available back to December 2008, when interconnected VoIP retailers were first required to report subscription information on Form 477.

Earlier data, back to December 1999, are available in the Local Telephone Competition reports at https://www.fcc.gov/general/local-telephone-competition-reports. However, researchers who consider using the complete data series for trend analysis should recall the discontinuities in the data that arise from Form 477 modifications over time.

- Between December 1999 and December 2004, Form 477 collected state-by-state data only from local exchange carriers with at least 10,000 end-user switched access lines in service in the state, and from facilities-based mobile voice carriers with at least 10,000 mobile voice subscriptions in service in the state.
- Prior to December 2008, interconnected VoIP service retailers were not required to submit Form 477, but an unknown amount of interconnected VoIP service was included along with the switched access lines reported by some Form 477 filers.
- As discussed earlier in this report, the category standalone interconnected VoIP that was reported from December 2008 to December 2013 is different (that is, includes more subscriptions) than the category over-the-top interconnected VoIP that is reported starting with the June 2014 data.⁶

⁶ See footnote 2, above.

	Table 1. Voice Subscriptions (in Thousands) - Total for US						
Reference	Data element	Dec 2016	June 2016	Dec 2015			
1	Mobile telephony	341,352	337,788	334,589			
2	Directly-billed or prepaid	302,534	306,380	295,632			
3	Not directly-billed or prepaid	38,818	31,408	38,958			
4	Wireline End-User Switched Access Lines and Interconnected VoIP Subscriptions	121,331	123,174	123,671			
5	Incumbent LECs	58,355	61,538	63,678			
6	Other (Non-ILECs) - Note: ILEC voice-service affiliate operating outside ILEC's study area is included here.	62,976	61,636	59,993			
7	Consumer-grade service	64,450	66,202	67,524			
8	Incumbent LECs	32,638	34,366	35,900			
9	Other (Non-ILECs)	31,812	31,836	31,624			
10	Business & Government-grade service	56,880	56,972	56,147			
11	Incumbent LECs	25,716	27,171	27,778			
12	Other (Non-ILECs)	31,164	29,801	28,369			
13	Local exchange telephone service (Switched Access Lines)	58,166	61,894	64,559			
14	Incumbent LECs	45,270	48,635	51,073			
15	Other (Non-ILECs) - Note: ILEC voice-service affiliate operating outside ILEC's study area is included here.	12,896	13,259	13,487			
16	Consumer-grade service	24,170	25,939	27,564			
17	Incumbent LECs	22,650	24,288	25,807			
18	Other (Non-ILECs)	1,520	1,651	1,757			
19	Business & Government-grade service	33,996	35,955	36,995			
20	Incumbent LECs	22,620	24,347	25,265			
21	Other (Non-ILECs)	11,375	11,608	11,730			
22	Interconnected VoIP Subscriptions - Note: Includes both Over-the-top (OTT) and All Other sub-categories.	63,165	61,280	59,112			
23	Incumbent LECs	13,084	12,903	12,605			
24	Other (Non-ILECs) - Note: ILEC voice-service affiliate operating outside ILEC's study area is included here.	50,080	48,377	46,507			
25	Consumer-grade service Consumer-grade service	40,280	40,263	39,960			
26	Incumbent LECs	9,988	10,078	10,093			
27	Other (Non-ILECs)	30,292	30,185	29,868			
28	Business & Government-grade service	22,885	21,017	19,152			
29	Incumbent LECs	3,096	2,825	2,512			
30	Other (Non-ILECs)	19,788	18,192	16,639			
31	Over-the-top interconnected VoIP	7,416	6,624	6,101			
32	Incumbent LECs	41	35	36			
33	Other (Non-ILECs) - Note: ILEC voice-service affiliate operating outside ILEC's study area is included here.	7,375	6,589	6,065			
33	Consumer-grade service Consumer-grade service	2,658	2,767	2,788			
35	Incumbent LECs	38	33	2,786			
36	Other (Non-ILECs)	2,619	2,733	2,754			
37	Business & Government-grade service	4,758	3,858	3,313			
38	Incumbent LECs	3	2,838	3,313			
39	Other (Non-ILECs)	4,755	3,855	3,311			
40	All Other interconnected VoID	EE 740	51 656	52.011			
40	All Other interconnected VoIP	55,746	54,656	53,011			
41	Incumbent LECs Other (New HECs). Notes HECs are a series of Clients and a string a series in the least the series in the least the series and the series are series are series and the series are series are series and the series are series are series are series and the series are s	13,043	12,867	12,569			
42	Other (Non-ILECs) - Note: ILEC voice-service affiliate operating outside ILEC's study area is included here.	42,703	41,789	40,442			
43	Consumer-grade service	37,622	37,497	37,172			
44	Incumbent LECs	9,950	10,045	10,058			
45	Other (Non-ILECs)	27,673	27,452	27,113			
46	Business & Government-grade service	18,124	17,160	15,839			
47 48	Incumbent LECs Other (Non-ILECs)	3,093 15,031	2,822 14,337	2,510 13,328			
49	Local exchange telephone service by last-mile delivery medium	58,166	61,894	64,559			
50	Fiber-to-the-premises	6,121	6,156	5,561			
51	Incumbent LECs	3,803	3,617	3,457			
52	Other (Non-ILECs)	2,318	2,540	2,104			
53	Coaxial cable	886	1,292	1,058			
54	Incumbent LECs	60	56	50			

Reference	Data element	Dec 2016	June 2016	Dec 2015
55	Other (Non-ILECs)	826	1,237	1,007
56	Terrestrial fixed wireless	510	527	540
57	Incumbent LECs	501	516	523
58	Other (Non-ILECs)	9	11	17
59	Copper local loop	50,649	53,918	57,402
60	Incumbent LECs	40,907	44,446	47,043
61	Other (Non-ILECs)	9,742	9,472	10,359
62	All Other interconnected VoIP by last-mile delivery medium	55,746	54,656	53,011
63	Fiber-to-the-premises	7,448	7,288	6,952
64	Incumbent LECs	5,424	5,341	5,306
65	Other (Non-ILECs)	2,024	1,947	1,645
66	Coaxial cable	34,626	34,193	33,416
67	Incumbent LECs	5	6	7
68	Other (Non-ILECs)	34,621	34,187	33,409
69	Terrestrial fixed wireless or satellite	95	86	69
70	Incumbent LECs	0	0	1
71	Other (Non-ILECs)	95	86	68
72	Copper local loop	13,578	13,089	12,575
73	Incumbent LECs	7,614	7,521	7,255
74	Other (Non-ILECs)	5,964	5,568	5,320
75	Non-Incumbent LEC local exchange telephone service by means of provisioning	12,896	13,259	13,487
76	Provided over owned last-mile facilities	4,480	4,782	4,551
77	Provided over UNE-L obtained from unaffiliated entity	2,309	2,611	2,503
78	Provided over other services obtained from unaffiliated entity	6,107	5,866	6,433
79	Incumbent LEC local exchange telephone service provided to unaffiliated carriers for resale	5,606	5,766	6,063
80	Wholesale lines	3,483	3,545	3,608
81	UNE-L	2,123	2,221	2,455
82	Local exchange telephone service and long-distance service	58,166	61,894	64,559
83	Consumer-grade service	24,170	25,939	27,564
84	Incumbent LEC is preferred long-distance carrier for its local exchange service customer	14,804	15,842	16,847
85	Incumbent LEC is not preferred long-distance carrier for its local exchange service customer	7,846	8,446	8,960
86	Non-ILEC is preferred long-distance carrier for its local exchange service customer	1,259	1,390	1,491
87	Non-ILEC is not preferred long-distance carrier for its local exchange service customer	262	261	265
88	Business & Government-grade service	33,996	35,955	36,995
89	Incumbent LEC is preferred long-distance carrier for its local exchange service customer	12,172	12,998	13,567
90	Incumbent LEC is not preferred long-distance carrier for its local exchange service customer	10,448	11,349	11,698
91	Non-ILEC is preferred long-distance carrier for its local exchange service customer	8,129	7,041	8,639
92	Non-ILEC is not preferred long-distance carrier for its local exchange service customer	3,247	4,567	3,091
93	End user buys local exchange telephone service and Internet access service from same entity	21,305	22,780	22,807
94	End user buys both services from incumbent LEC or affiliates	16,971	18,106	18,578
95	End user buys both services from Non-ILEC or affiliates	4,334	4,674	4,230
	Lie user ours com services from Non-ILLE or anniques	4,334	+,0/4	7,230
96	End user buys interconnected VoIP and Internet access service from same entity	50,944	50,607	48,965
97	End user buys both services from incumbent LEC or affiliates	13,007	12,836	12,536
98	End user buys both services from Non-ILEC or affiliates	37,937	37,771	36,429

1 Mobile telephony 120 127 128 129 129 129 20 20 20 20 20 20 20		Table 2. Number of Providers Reporting Voice Subscriptions - Total for US						
2 Directly-billed or preguid 120 1	Reference	Data element						
Not directly billed or prepaid 23 24 24	1	Mobile telephony	123	127	130			
Wireline End-User Switched Access Lines and Interconnected VoIP Subscriptions	2	Directly-billed or prepaid	120	126	126			
5	3	Not directly-billed or prepaid	23	23	25			
5								
Other (Non-ILECs) - Note: ILEC voice-service affiliate operating outside ILEC's study area is included here. 1,251 1,210 1,77	4		-		1,644			
Consumer grade service 1,240 1,239 1,248	5				739			
8					1,178			
9 Other (Non-ILECs) 780 750 750 150 1.586 1.502 1.536 1.502 1.536 1.502 1.537 738 733 738 73		· · · · · · · · · · · · · · · · · · ·			1,243			
Business & Government-grade service 1,586 1,562 1,57 1,					738			
11		· · · · · · · · · · · · · · · · · · ·			759			
1.1 1.1		•	-		1,539			
Local exchange telephone service (Switched Access Lines)					736			
14	12	Other (Non-ILECs)	1,144	1,103	1,070			
15	13	Local exchange telephone service (Switched Access Lines)	1,016	1,028	1,026			
16 Consumer-grade service 910 922 17 17 Incumbent LECS 373 738 73 18 Other (Non-ILECs) 403 398 40 19 Business & Government-grade service 729 175 735 73 20 Incumbent LECS 729 175 735 273 21 90 160 100 493 49 22 Interconnected VoIP Subscriptions - Note: Includes both Over-the-top (OTT) and All Other sub-categories. 1,043 995 95 23 Incumbent LECs 100 97 8 24 Other (Non-ILECs) - Note: ILEC voice-service affiliate operating outside ILEC's study area is included here. 1,002 98 99 25 Consumer-grade service 523 500 49 26 Incumbent LECs 50 48 4 27 Other (Non-ILECs) 49 49 42 28 Business & Government-grade service 93 90 86 82 <td< td=""><td>14</td><td>Incumbent LECs</td><td>733</td><td>738</td><td>736</td></td<>	14	Incumbent LECs	733	738	736			
17	15	Other (Non-ILECs) - Note: ILEC voice-service affiliate operating outside ILEC's study area is included here.	521	515	514			
18	16	Consumer-grade service	910	922	921			
190	17	Incumbent LECs	733	738	736			
20	18	Other (Non-ILECs)	403	398	400			
21 Other (Non-ILECs) 502 493 49 22 Interconnected VoIP Subscriptions - Note: Includes both Over-the-top (OTT) and All Other sub-categories. 1,043 995 95 23 Incumbent LECs 101 977 88 91 24 Other (Non-ILECs) - Note: ILEC voice-service affiliate operating outside ILEC's study area is included here. 1,002 958 91 25 Consumer-grade service 523 500 499 26 Incumbent LECs 50 48 44 44 42 33 489 48	19	•	999	1,007	1,005			
Interconnected VoIP Subscriptions - Note: Includes both Over-the-top (OTT) and All Other sub-categories.					734			
23 Incumbent LECs 101 97 8 24 Other (Non-ILECs) - Note: ILEC voice-service affiliate operating outside ILEC's study area is included here. 1,002 958 91 25 Consumer-grade service 523 500 49 26 Incumbent LECs 50 48 4 27 Other (Non-ILECs) 491 472 46 28 Business & Government-grade service 93 90 86 29 30 Other (Non-ILECs) 93 92 8 31 Over-the-top interconnected VoIP 590 557 52 32 Incumbent LECs 18 20 1 32 Incumbent LECs 18 20 1 33 Other (Non-ILECs) - Note: ILEC voice-service affiliate operating outside ILEC's study area is included here. 581 547 52 34 Consumer-grade service 16 15 14 14 35 Incumbent LECs 10 8 36 Other (Non-ILECs)	21	Other (Non-ILECs)	502	493	491			
23 Incumbent LECs 101 97 8 24 Other (Non-ILECs) - Note: ILEC voice-service affiliate operating outside ILEC's study area is included here. 1,002 958 91 25 Consumer-grade service 523 500 49 26 Incumbent LECs 50 48 4 27 Other (Non-ILECs) 491 472 46 28 Business & Government-grade service 93 90 86 29 30 Other (Non-ILECs) 93 92 8 31 Over-the-top interconnected VoIP 590 557 52 32 Incumbent LECs 18 20 1 32 Incumbent LECs 18 20 1 33 Other (Non-ILECs) - Note: ILEC voice-service affiliate operating outside ILEC's study area is included here. 581 547 52 34 Consumer-grade service 16 15 14 14 35 Incumbent LECs 10 8 36 Other (Non-ILECs)	22	Interconnected VoIP Subscriptions - Note: Includes both Over-the-ton (OTT) and All Other sub-categories	1 0/13	995	952			
24 Other (Non-ILECs) - Note: ILEC voice-service affiliate operating outside ILEC's study area is included here. 1,002 958 91 25 Consumer-grade service 523 500 49 26 Incumbent LECs 50 48 49 27 Other (Non-ILECs) 491 472 46 28 Business & Government-grade service 943 900 85 29 Incumbent LECs 93 92 8 30 Other (Non-ILECs) 908 866 82 31 Over-the-top interconnected VoIP 590 557 52 32 Incumbent LECs 18 20 1 33 Other (Non-ILECs) - Note: ILEC voice-service affiliate operating outside ILEC's study area is included here. 581 547 52 34 Consumer-grade service 163 150 15 14 14 35 Incumbent LECs 10 8 163 150 15 14 14 14 14 14 14 14 </td <td></td> <td></td> <td></td> <td></td> <td>89</td>					89			
25 Consumer-grade service 523 500 49 26 Incumbent LECs 50 48 4 27 Other (Non-LECs) 491 472 46 28 Business & Government-grade service 943 900 85 29 Incumbent LECs 93 92 8 30 Other (Non-LECs) 908 866 8 31 Over-the-top interconnected VoIP 590 557 52 32 Incumbent LECs 18 20 1 33 Other (Non-LECs) - Note: LEC voice-service affiliate operating outside ILEC's study area is included here. 581 547 52 34 Consumer-grade service 163 150 15 54 52 35 Incumbent LECs 10 8 16 41 14 44 44 14 44 14 44 14 44 14 44 14 44 14 14 14 14 14 14 1								
26 Incumbent LECs 50 48 4 27 Other (Non-ILECs) 491 472 46 28 Business & Government-grade service 943 900 85 29 Incumbent LECs 93 92 8 30 Other (Non-ILECs) 908 866 82 31 Over-the-top interconnected VoIP 590 557 52 32 Incumbent LECs 18 20 1 33 Other (Non-ILECs) - Note: ILEC voice-service affiliate operating outside ILEC's study area is included here. 581 547 52 34 Consumer-grade service 163 150 15 34 Consumer-grade service 163 150 15 35 Incumbent LECs 10 8 36 Other (Non-ILECs) 156 144 14 37 Business & Government-grade service 541 515 48 38 Incumbent LECs 13 17 1 40 <		1 0			494			
27 Other (Non-ILECs) 491 472 46 28 Business & Government-grade service 943 900 85 29 Incumbent LECs 93 92 8 30 Other (Non-ILECs) 908 866 82 31 Over-the-top interconnected VoIP 590 557 52 32 Incumbent LECs 18 20 1 33 Other (Non-ILECs) - Note: ILEC voice-service affiliate operating outside ILEC's study area is included here. 581 547 52 34 Consumer-grade service 163 150 15 15 35 Incumbent LECs 10 8 36 Other (Non-ILECs) 156 144 14 37 Business & Government-grade service 541 515 48 38 Incumbent LECs 13 17 1 40 All Other interconnected VoIP 650 623 60 41 Incumbent LECs 94 90 8		· · · · · · · · · · · · · · · · · · ·			43			
28 Business & Government-grade service 943 900 85 29 Incumbent LECs 93 92 8 30 Other (Non-ILECs) 908 866 82 31 Over-the-top interconnected VoIP 590 557 52 32 Incumbent LECs 18 20 1 33 Other (Non-ILECs) - Note: ILEC voice-service affiliate operating outside ILEC's study area is included here. 581 547 52 34 Consumer-grade service 163 150 15 15 15 35 Incumbent LECs 10 8 16 150 15 14 14 14 14 37 Business & Government-grade service 541 515 48 13 17 1 1 13 17 1					467			
29 Incumbent LECs 93 92 8 30 Other (Non-ILECs) 908 866 82 31 Over-the-top interconnected VoIP 590 557 52 32 Incumbent LECs 18 20 1 33 Other (Non-ILECs) - Note: ILEC voice-service affiliate operating outside ILEC's study area is included here. 581 547 52 34 Consumer-grade service 163 150 15 35 Incumbent LECs 10 8 36 Other (Non-ILECs) 156 144 14 37 Business & Government-grade service 541 515 48 38 Incumbent LECs 13 17 1 40 All Other interconnected VoIP 650 623 60 41 Incumbent LECs 94 90 8 42 Other (Non-ILECs) - Note: ILEC voice-service affiliate operating outside ILEC's study area is included here. 612 590 57 43 Consumer-grade service 415		·			857			
Other (Non-ILECs) 908 866 82		·			85			
31 Over-the-top interconnected VoIP 590 557 52 32					825			
18 20 1 1 1 1 1 2 1 1 3 3 1 5 5 1 5 5 5 1 5 5								
33 Other (Non-ILECs) - Note: ILEC voice-service affiliate operating outside ILEC's study area is included here. 581 547 52 34 Consumer-grade service 163 150 15 35 Incumbent LECs 10 8 36 Other (Non-ILECs) 156 144 14 37 Business & Government-grade service 541 515 48 38 Incumbent LECs 13 17 1 39 Other (Non-ILECs) 537 507 47 40 All Other interconnected VoIP 650 623 60 41 Incumbent LECs 94 90 8 42 Other (Non-ILECs) - Note: ILEC voice-service affiliate operating outside ILEC's study area is included here. 612 590 57 43 Consumer-grade service 415 394 38 44 20 34 10 388 370 36 45 Other (Non-ILECs) 388 370 36 46 Business & Government-grad	31	•	590	557	529			
34 Consumer-grade service 163 150 15 35 Incumbent LECs 10 8 36 Other (Non-ILECs) 156 144 14 37 Business & Government-grade service 541 155 148 38 Incumbent LECs 13 17 1 39 Other (Non-ILECs) 537 507 47 40 All Other interconnected VoIP 650 623 60 41 Incumbent LECs 94 90 8 42 Other (Non-ILECs) - Note: ILEC voice-service affiliate operating outside ILEC's study area is included here. 612 590 57 43 Consumer-grade service 415 394 38 44 Incumbent LECs 44 42 3 45 Other (Non-ILECs) 388 370 36 46 Business & Government-grade service 578 85 7 48 Other (Non-ILECs) 545 525 51 49	32	Incumbent LECs	18	20	17			
35	33	Other (Non-ILECs) - Note: ILEC voice-service affiliate operating outside ILEC's study area is included here.	581	547	520			
36 Other (Non-ILECs) 156 144 14 37 Business & Government-grade service 541 515 48 38 Incumbent LECs 13 17 1 39 Other (Non-ILECs) 537 507 47 40 All Other interconnected VoIP 650 623 60 41 Incumbent LECs 94 90 8 42 Other (Non-ILECs) - Note: ILEC voice-service affiliate operating outside ILEC's study area is included here. 612 590 57 43 Consumer-grade service 415 394 38 44 Incumbent LECs 44 42 3 45 Other (Non-ILECs) 388 370 36 46 Business & Government-grade service 578 555 53 47 Incumbent LECs 87 85 7 48 Other (Non-ILECs) 545 525 51 49 Local exchange telephone service by last-mile delivery medium 1,016 1,028	34	·	163	150	155			
37 Business & Government-grade service 541 515 48 38 Incumbent LECs 13 17 1 39 Other (Non-ILECs) 537 507 47 40 All Other interconnected VoIP 650 623 60 41 Incumbent LECs 94 90 8 42 Other (Non-ILECs) - Note: ILEC voice-service affiliate operating outside ILEC's study area is included here. 612 590 57 43 Consumer-grade service 415 394 38 44 Incumbent LECs 44 42 3 45 Other (Non-ILECs) 388 370 36 46 Business & Government-grade service 578 555 53 47 Incumbent LECs 87 85 7 48 Other (Non-ILECs) 545 525 51 49 Local exchange telephone service by last-mile delivery medium 1,016 1,028 1,02 50 Fiber-to-the-premises 708	35		10	8	8			
38 Incumbent LECs 13 17 1 39 Other (Non-ILECs) 537 507 47 40 All Other interconnected VoIP 650 623 60 41 Incumbent LECs 94 90 8 42 Other (Non-ILECs) - Note: ILEC voice-service affiliate operating outside ILEC's study area is included here. 612 590 57 43 Consumer-grade service 415 394 38 44 Incumbent LECs 44 42 3 45 Other (Non-ILECs) 388 370 36 46 Business & Government-grade service 578 555 53 47 Incumbent LECs 87 85 7 48 Other (Non-ILECs) 545 525 51 49 Local exchange telephone service by last-mile delivery medium 1,016 1,028 1,02 50 Fiber-to-the-premises 708 680 67 51 Incumbent LECs 560 540 53 <td></td> <td></td> <td></td> <td></td> <td>149</td>					149			
39 Other (Non-ILECs) 537 507 47 40 All Other interconnected VoIP 650 623 60 41 Incumbent LECs 94 90 8 42 Other (Non-ILECs) - Note: ILEC voice-service affiliate operating outside ILEC's study area is included here. 612 590 57 43 Consumer-grade service 415 394 38 44 Incumbent LECs 44 42 3 45 Other (Non-ILECs) 388 370 36 46 Business & Government-grade service 578 555 53 47 Incumbent LECs 87 85 7 48 Other (Non-ILECs) 545 525 51 49 Local exchange telephone service by last-mile delivery medium 1,016 1,028 1,02 50 Fiber-to-the-premises 708 680 67 51 Incumbent LECs 560 540 53 52 Other (Non-ILECs) 326 300 30 53 Coaxial cable 89 93 99		·			484			
40 All Other interconnected VoIP 650 623 60 41 Incumbent LECs 94 90 8 42 Other (Non-ILECs) - Note: ILEC voice-service affiliate operating outside ILEC's study area is included here. 612 590 57 43 Consumer-grade service 415 394 38 44 Incumbent LECs 44 42 3 45 Other (Non-ILECs) 388 370 36 46 Business & Government-grade service 578 555 53 47 Incumbent LECs 87 85 7 48 Other (Non-ILECs) 545 525 51 49 Local exchange telephone service by last-mile delivery medium 1,016 1,028 1,02 50 Fiber-to-the-premises 708 680 67 51 Incumbent LECs 560 540 53 52 Other (Non-ILECs) 326 300 30 53 Coaxial cable 89 93 99					14			
41 Incumbent LECs 94 90 8 42 Other (Non-ILECs) - Note: ILEC voice-service affiliate operating outside ILEC's study area is included here. 612 590 57 43 Consumer-grade service 415 394 38 44 Incumbent LECs 44 42 3 45 Other (Non-ILECs) 388 370 36 46 Business & Government-grade service 578 555 53 47 Incumbent LECs 87 85 7 48 Other (Non-ILECs) 545 525 51 49 Local exchange telephone service by last-mile delivery medium 1,016 1,028 1,02 50 Fiber-to-the-premises 708 680 67 51 Incumbent LECs 560 540 53 52 Other (Non-ILECs) 326 300 30 53 Coaxial cable 89 93 9	39	Other (Non-ILECs)	537	507	478			
41 Incumbent LECs 94 90 8 42 Other (Non-ILECs) - Note: ILEC voice-service affiliate operating outside ILEC's study area is included here. 612 590 57 43 Consumer-grade service 415 394 38 44 Incumbent LECs 44 42 3 45 Other (Non-ILECs) 388 370 36 46 Business & Government-grade service 578 555 53 47 Incumbent LECs 87 85 7 48 Other (Non-ILECs) 545 525 51 49 Local exchange telephone service by last-mile delivery medium 1,016 1,028 1,02 50 Fiber-to-the-premises 708 680 67 51 Incumbent LECs 560 540 53 52 Other (Non-ILECs) 326 300 30 53 Coaxial cable 89 93 9	40	All Other interconnected VoIP	650	623	605			
42 Other (Non-ILECs) - Note: ILEC voice-service affiliate operating outside ILEC's study area is included here. 612 590 57 43 Consumer-grade service 415 394 38 44 Incumbent LECs 44 42 3 45 Other (Non-ILECs) 388 370 36 46 Business & Government-grade service 578 555 53 47 Incumbent LECs 87 85 7 48 Other (Non-ILECs) 545 525 51 49 Local exchange telephone service by last-mile delivery medium 1,016 1,028 1,02 50 Fiber-to-the-premises 708 680 67 51 Incumbent LECs 560 540 53 52 Other (Non-ILECs) 326 300 30 53 Coaxial cable 89 93 9					81			
43 Consumer-grade service 415 394 38 44 Incumbent LECs 44 42 3 45 Other (Non-ILECs) 388 370 36 46 Business & Government-grade service 578 555 53 47 Incumbent LECs 87 85 7 48 Other (Non-ILECs) 545 525 51 49 Local exchange telephone service by last-mile delivery medium 1,016 1,028 1,02 50 Fiber-to-the-premises 708 680 67 51 Incumbent LECs 560 540 53 52 Other (Non-ILECs) 326 300 30 53 Coaxial cable 89 93 9					574			
44 Incumbent LECs 44 42 3 45 Other (Non-ILECs) 388 370 36 46 Business & Government-grade service 578 555 53 47 Incumbent LECs 87 85 7 48 Other (Non-ILECs) 545 525 51 49 Local exchange telephone service by last-mile delivery medium 1,016 1,028 1,02 50 Fiber-to-the-premises 708 680 67 51 Incumbent LECs 560 540 53 52 Other (Non-ILECs) 326 300 30 53 Coaxial cable 89 93 9					388			
45 Other (Non-ILECs) 388 370 36 46 Business & Government-grade service 578 555 53 47 Incumbent LECs 87 85 7 48 Other (Non-ILECs) 545 525 51 49 Local exchange telephone service by last-mile delivery medium 1,016 1,028 1,02 50 Fiber-to-the-premises 708 680 67 51 Incumbent LECs 560 540 53 52 Other (Non-ILECs) 326 300 30 53 Coaxial cable 89 93 9		<u> </u>			38			
46 Business & Government-grade service 578 555 53 47 Incumbent LECs 87 85 7 48 Other (Non-ILECs) 545 525 51 49 Local exchange telephone service by last-mile delivery medium 1,016 1,028 1,02 50 Fiber-to-the-premises 708 680 67 51 Incumbent LECs 560 540 53 52 Other (Non-ILECs) 326 300 30 53 Coaxial cable 89 93 9	45		388		365			
48 Other (Non-ILECs) 545 525 51 49 Local exchange telephone service by last-mile delivery medium 1,016 1,028 1,02 50 Fiber-to-the-premises 708 680 67 51 Incumbent LECs 560 540 53 52 Other (Non-ILECs) 326 300 30 53 Coaxial cable 89 93 9	46		578	555	539			
49 Local exchange telephone service by last-mile delivery medium 1,016 1,028 1,02 50 Fiber-to-the-premises 708 680 67 51 Incumbent LECs 560 540 53 52 Other (Non-ILECs) 326 300 30 53 Coaxial cable 89 93 9	47	Incumbent LECs	87	85	78			
50 Fiber-to-the-premises 708 680 67 51 Incumbent LECs 560 540 53 52 Other (Non-ILECs) 326 300 30 53 Coaxial cable 89 93 9	48	Other (Non-ILECs)	545	525	510			
50 Fiber-to-the-premises 708 680 67 51 Incumbent LECs 560 540 53 52 Other (Non-ILECs) 326 300 30 53 Coaxial cable 89 93 9	40		4.01.5	4.050	4.00			
51 Incumbent LECs 560 540 53 52 Other (Non-ILECs) 326 300 30 53 Coaxial cable 89 93 9		· · · · · · · · · · · · · · · · · · ·		-	1,026			
52 Other (Non-ILECs) 326 300 30 53 Coaxial cable 89 93 9		*			677			
53 Coaxial cable 89 93 9					530			
					304			
6.4 Land Land Land Land Land Land Land Land	53 54	Coaxial cable Incumbent LECs	19	93	90			

Reference	Data element	Dec 2016	June 2016	Dec 2015
55	Other (Non-ILECs)	78	81	79
56	Terrestrial fixed wireless	74	69	76
57	Incumbent LECs	44	42	44
58	Other (Non-ILECs)	41	37	43
59	Copper local loop	847	859	872
60	Incumbent LECs	628	634	639
61	Other (Non-ILECs)	353	360	371
62	All Other interconnected VoIP by last-mile delivery medium	650	623	605
63	Fiber-to-the-premises	379	345	339
64	Incumbent LECs	76	68	62
65	Other (Non-ILECs)	348	319	315
66	Coaxial cable	214	212	219
67	Incumbent LECs	9	8	9
68	Other (Non-ILECs)	212	210	214
69	Terrestrial fixed wireless or satellite	200	197	182
70	Incumbent LECs	12	11	8
71	Other (Non-ILECs)	191	188	175
72	Copper local loop	217	230	215
73	Incumbent LECs	45	49	41
74	Other (Non-ILECs)	193	205	192
75	Non-Incumbent LEC local exchange telephone service by means of provisioning	521	515	514
76	Provided over owned last-mile facilities	370	362	356
77	Provided over UNE-L obtained from unaffiliated entity	123	128	129
78	Provided over other services obtained from unaffiliated entity	216	216	226
79	Incumbent LEC local exchange telephone service provided to unaffiliated carriers for resale	47	50	42
80	Wholesale lines	45	47	41
81	UNE-L	12	13	10
82	Local exchange telephone service and long-distance service	1,016	1,028	1,026
83	Consumer-grade service	910	922	921
84	Incumbent LEC is preferred long-distance carrier for its local exchange service customer	672	668	677
85	Incumbent LEC is not preferred long-distance carrier for its local exchange service customer	678	692	681
86	Non-ILEC is preferred long-distance carrier for its local exchange service customer	372	371	372
87	Non-ILEC is not preferred long-distance carrier for its local exchange service customer	280	274	271
88	Business & Government-grade service	999	1,007	1,005
89	Incumbent LEC is preferred long-distance carrier for its local exchange service customer	669	667	675
90	Incumbent LEC is not preferred long-distance carrier for its local exchange service customer	655	670	658
91	Non-ILEC is preferred long-distance carrier for its local exchange service customer	451	446	442
92	Non-ILEC is not preferred long-distance carrier for its local exchange service customer	331	319	321
93	End user buys local exchange telephone service and Internet access service from same entity	903	917	903
94	End user buys both services from incumbent LEC or affiliates	712	716	711
95	End user buys both services from Non-ILEC or affiliates	417	417	406
96	End user buys interconnected VoIP and Internet access service from same entity	589	571	567
97	End user buys both services from incumbent LEC or affiliates	88	83	74
98	End user buys both services from Non-ILEC or affiliates	550	537	538

Technical Notes

General

Detailed information about the current Form 477 reporting requirements is available at https://www.fcc.gov/general/form-477-resources-filers#block-menu-block-4.

See Glossary for definitions of terms used in this report.

Counting lines and subscribers

- Form 477 counts both switched access lines and interconnected VoIP subscriptions as the maximum number of calls that may be active, simultaneously, from the end user's location under the purchased service plan. All VoIP subscriptions discussed in this report are interconnected VoIP subscriptions.
- Form 477 data may not count all VoIP phone connections to Internet Protocol Private Branch Exchange (IP PBX) equipment that is owned by business end users because of the variety of ways the IP PBX may connect to the public switched telephone network.

Holding company-subsidiary relationships

- When counting service providers that report voice telephone service in a particular geography, we count a holding company or common-control entity no more than once in any specified subcategory of total providers.
- Nationwide counts of providers are unique counts for any specified sub-category of total providers (for example, all non-ILECs or all interconnected VoIP providers); an entity operating in multiple states is counted only once.

ILEC-CLEC affiliations

 If a CLEC is affiliated with an ILEC and reports some end-user switched access lines or interconnected VoIP subscriptions in the ILEC's service area in the state, then the switched access lines or interconnected VoIP subscriptions reported by the CLEC are allocated between the ILEC and non-ILEC categories based on staff estimates.

Mobile voice subscriptions

• Commercial mobile radio service (CMRS) carriers that own or operate wireless networks report both their retail voice service subscriptions and the retail subscriptions of the mobile voice service resellers that use their network. Mobile voice service resellers do not file Form 477.

UNE-Platform lines replaced by commercial agreements

• UNE-Platform (UNE-P) was the combination of ILEC loop UNE, switching UNE, and transport UNE. The Commission directed CLECs to migrate their retail customers served by UNE-P to an alternative arrangement within 12 months of the effective date of the Triennial Review Remand Order, that is, by March 11, 2006. See C.F.R. § 51.319(d)(2)(ii). Such lines are reported on Form 477 as ILEC wholesale lines provided to unaffiliated providers for resale.

Glossary

Term	Definition	
All Other interconnected VoIP	Interconnected VoIP service other than OTT interconnected VoIP. (See the definition of OTT VoIP, below.)	
Circuit switching	A method of completing electronic communications in which a transmission path is established for dedicated use by a communication; the basis of the public switched telephone network (PSTN).	
Coaxial cable	The technology widely used by cable system operators to terminate their services at the end user's premises.	
Copper local loop	The technology widely used by telephone companies to terminate their service at the end user's premises.	
CLEC	Competitive Local Exchange Carrier: A local exchange carrier (LEC) that operates within the traditional service area of an unaffiliated incumbent LEC.	
End users	Residential, business, institutional, or government entities that use services for their own purposes and who do not resell such services to other entities.	
Fixed wireless service	A radio communication service between specified fixed points.	
FTTP or FTTH	Fiber to the Premises (Home): A network access architecture in which optical fiber is deployed all the way to the customer's premises (home).	
Internet access service	Service that provides end users access to the Internet.	
ILEC	Incumbent Local Exchange Carrier: A company or cooperative that was providing telephone service in a localized area, typically on a monopoly basis, prior to enactment of the Telecommunications Act of 1996.	
Internet protocol or IP	A language and set of formal rules that govern how packets transit the Internet.	
Interconnected VoIP or iVoIP	A service that enables real-time, two-way voice communications; requires a broadband connection from the user's location; requires Internet-protocol compatible customer premises equipment; and permits users generally to receive calls that originate on the public switched telephone network and to terminate calls to the public switched telephone network.	
LEC	Local Exchange Carrier: A company that provides telephone service within a localized area and access services that connect its customers to long-distance (Interexchange Carrier) networks.	
Local loop	The physical connection between the customer's premises and the telephone company's local switching office, typically provided using copper, fiber, or a combination of copper and fiber facilities.	
Mobile wireless service	A radio communication service between mobile and fixed stations, or between mobile stations.	

Non-ILEC	Any provider of communications services who does not have ILEC regulatory status. A voice-service affiliate of an ILEC that is operating outside the ILEC's traditional service area ("study area") is a Non-ILEC.			
OTT interconnected VoIP	Over-the-top interconnected VoIP: Service delivered to the end-user customer's premises over a high-capacity connection that the customer obtains (that is, buys), or has the use of, from an entity not affiliated with the interconnected VoIP service provider. (Colloquially, "bring-your-own-broadband.")			
PBX	Private Branch Exchange: A communications switch that is owned or leased by the service provider's end-user customer and generally located on the customer's premises.			
Packet switching	A method of completing electronic communications in which the information is disassembled into discrete packets that are transmitted independently and later reassembled; IP is an example.			
Retail wireline voice telephone service	Switched access lines and interconnected VoIP subscriptions for which an end user is the customer.			
Switched access line	A service connection between an end user and the local telephone company's switch; the basis of plain old telephone service (POTS).			
UNE	Unbundled Network Element: A physical or functional element of an ILEC network that must be provided to a CLEC at a cost-based price, as provide for in the Telecommunications Act of 1996.			
UNE-L	UNE-Loop: An ILEC unbundled local loop provided to a CLEC at a cost-based price.			
Wholesale switched access lines	Local telephone service provided to an unaffiliated telephone company, which resells the service to end users; typically provided by an ILEC to a CLEC.			

Customer Response

Publication: Voice Telephone Services: Status as of December 31, 2016

You can help us provide the best possible information to the public by completing this form and returning it to the Industry Analysis and Technology Division of the FCC's Wireline Competition Bureau.

1.	Please check the catego press current telecom potential teleco business custor consultant, law other business of academic/stude residential cust FCC employee other federal go state or local go	nmunications communications of the communica	carrier s carrier vendors/s				
2.	Please rate the report: Data accuracy Data presentation Timeliness of data Completeness of data Text clarity Completeness of text	Excellent (_) (_) (_) (_) (_) (_) (_)	Good (_) (_) (_) (_) (_) (_) (_)	Satisfactory (_) (_) (_) (_) (_) (_) (_)	Poor (_) (_) (_) (_) (_) (_) (_)	No opinion (_) (_) (_) (_) (_) (_) (_) (_)	
3.	Overall, how do you rate this report?	Excellent (_)	Good (_)	Satisfactory	Poor (_)	No opinion (_)	
1.	How can this report be	improved?					
5.	May we contact you to Name: Telephone #:	discuss possib	ole improve	ements?			
				report, contact: 2		940	

To discuss the information in this report, contact: 202-418-0940 or for users of TTY equipment, call 202-418-0484					
Fax this response to 202-418-0520 or Mail this response to					
Scan and email to IATDreports@fcc.gov		FCC/WCB/IATD, Mail Stop 1600 F Washington, DC 20554			